

## **Documents regarding Approval of**

## CNG Check valve of class 0 Of BMT Co. Ltd. Make

Approval number: **E4-110R-000309-00** 

Report No: IN110-A0-120036 Dated 16-July-2012

Name of technical service TÜV NORD Mobilität GmbH & Co. KG

Institut für Fahrzeugtechnik und

Mobilität

Adlerstr. 7

**D-45307 Essen** 

## **CONTENTS**

Sr.	Main Documents	Enclosures	Appendixes/	Page Nos.
No.			enclosures	
1	Communication Document	E4-110R-000309-00		1-4 of 29
2	Attachment 01	Information Document and Drawings.		5-10 of 29
3	Brief report	IN110-A0-120036 Dated 16-July-2012		11-15 of 29
4	Enclosure 01	Information Document and Drawings.		16-21 of 29
5	Enclosure 03	Technical Test Report		22-29 of 29





## THE NETHERLANDS

(N E D E R L A N D)





#### **COMMUNICATION**

## Concerning (1):

- approval granted
- -approval extended
- approval refused
- approval withdrawn
- -production definitely discontinued

of a type of CNG component pursuant to Regulation number 110.

**RDW** 

Approval number: E4-110R-000309 **Extension number: 00** 

- 1. CNG component considered:
  - Container(s) or cylinder(s)<sup>(1)</sup>
  - Pressure indicator
  - Pressure relief valve
  - Automatic valve(s)
  - Excess flow valve
  - Gas-tight housing
  - Pressure regulator(s)
  - Non-return valve(s)
  - Pressure relief device
  - Manual valve
  - Flexible fuel lines
  - Filling unit or receptacle
  - Gas injector(s)
  - Gas flow adjuster
  - Gas/air mixer
  - Electronic control unit
  - Pressure and temperature sensor(s)
  - CNG filter(s)

2. Trade name or mark : **\*\*SUPERLOK T&S VALVES** 

High-Pressure Check Valve (SHCV1, SHCV2, SHCV3Series)

Manufacturer's name and address : BMT CO., LTD

21-1, Bukjeong-dong, Yangsan-si,

Gyeongsangnam-do, 626-110 S.Korea



P.O. Box 777 2700 AT Zoetermeer The Netherlands

Tel. + 31 (0)79 345 81 43 Fax + 31 (0)79 345 80 43

www.rdw.nl

Vehicle Approval and Information

Approval number: E4-110R-000309

Extension number: 00

4. If applicable, name and address of

manufacturer's representative

: NA

5. Submitted for approval on : December'2011

6. Technical service responsible for conducting approval tests

: TÜV NORD Mobilität GmbH & Co. KG Institut für Fahrzeugtechnik und Mobilität

Adlerstr. 7 D-45307 Essen

7. Date of report issued by that service : 17-July-2012

8. Number of report issued by that

: IN110-A0-120036 service

9. : granted/refused/extended/withdrawn (1) Approval

10. Reason(s) of extension (if applicable) : NA

11. Place : ZOETERMEER

06-NOV-2012 12. Date

Signature 13.

The documents filed with the application or extension of approval can be obtained upon 14. request.

<sup>(1)</sup> Strike out what does not apply.

#### **ADDENDUM**

1. Additional information concerning the type-approval of a type of CNG components pursuant to Regulation number 110.

1.1. Container(s) or cylinder(s)

1.1.1. Dimensions1.1.2. Material1.1.2. Not Applicable1.1.3. Not Applicable

1.2. Pressure indicator

1.2.1. Working pressure(s) (2) : Not Applicable 1.2.2. Material : Not Applicable

1.3. Pressure relief valve (discharge valve)

1.3.1. Working pressure(s) (2) : Not Applicable 1.3.2. Material : Not Applicable

1.4. Automatic valve(s)

1.4.1. Working pressure(s) (2) : Not Applicable 1.4.2. Material : Not Applicable

1.5. Excess flow valve

1.5.1. Working pressure(s) (2) : Not Applicable 1.5.2. Material : Not Applicable

1.6. Gas-tight housing

1.6.1. Working pressure(s) (2) : Not Applicable 1.6.2. Material : Not Applicable

1.7. Pressure regulator(s)

1.7.1. Working pressure(s) (2) : Not Applicable 1.7.2. Material : Not Applicable

1.8. Check valve(s) or non-return valve(s)

1.8.1. Working pressure(s) (2) : 260 bar for consideration of R110

1.8.2. Material : 316 Stainless steel

1.9. Pressure relief device (temperature triggered)

1.9.1. Working pressure(s) (2) : Not Applicable 1.9.2. Material : Not Applicable

1.10. Manual valve

1.10.1. Working pressure(s) (2) : Not Applicable 1.10.2. Material : Not Applicable

1.11. Flexible fuel lines

1.11.1. Working pressure(s) (2) : Not Applicable 1.11.2. Material : Not Applicable

1.12. Filling unit or receptacle

1.12.1. Working pressure(s) (2) : Not Applicable 1.12.2. Material : Not Applicable



Approval number: E4-110R-000309 Extension number: 00

1.13. Gas injector(s) Working pressure(s) (2) : Not Applicable 1.13.1. Material : Not Applicable 1.13.2. 1.14. Gas flow adjuster Working pressure(s) (2) : Not Applicable 1.14.1. 1.14.2. Material : Not Applicable 1.15. Gas/air mixer Working pressure(s) (2) : Not Applicable 1.15.1. Material : Not Applicable 1.15.2. 1.16. Electronic control unit (CNG-fuelling) 1.16.1. Basic software principles : Not Applicable 1.17. Pressure and temperature sensor(s) Working pressure(s) (2) : Not Applicable 1.17.1. 1.17.2. Material : Not Applicable

1.18. CNG filter(s)

1.18.1. Working pressure(s) (2) : Not Applicable 1.18.2. Material : Not Applicable

(2) Specify the tolerance



## **%** BMT CO., LTD

21-1, Bukjeong-dong, Yangsan-si, Gyeongsangnam-do, 626-110 S.Korea Tel: 82-55-783-1000 Fax: 82-55-783-1110

http://www.superlok.com

PAGE 1 OF 6

This is for Type Approval of ECE Regulation 110 (CNG) for Specific Components of Vehicles

## **INFORMATION DOCUMENT No: BMT-CNG-120717-03**

Essential Characteristics of the CNG Component

1.1 Trade Name or Mark: SUPERLOK T&S VALVES

1.2 Maker name and Address: BMT CO., LTD

21-1, Bukjeong-dong, Yangsan-si, Gyeongsangnam-do, 626-110 South Korea

1.3 Type/General commercial description:

SHCV SERIES / HIGH-PRESSURE CHECK VALVE

1.4 Working Pressure(s):

VALVE NAME	Working Pressure for ECE R110 TYPE		
High-pressure Check valve	260 bar		

1.5 Description and Drawing: See attached document

1.6 Material: 316 Stainless steel

1.7 Operating temperatures:

VALVE NAME	Temperature rating
High-pressure Check valve	-40℃ to 120℃

1.8 Remarks: Non-return valve(s)



Vehicle / Component Model : HIGH-PRESSURE CHECK VALVE (SHCV Series)

Information Document No. : BMT-CNG-120717-03

Date : 01-12-2011

Description : CNG Component approval as per ECE R110

## **BMT CO., LTD**

21-1, Bukjeong-dong, Yangsan-si, Gyeongsangnam-do, 626-110 S.Korea Tel: 82-55-783-1000 Fax: 82-55-783-1110

http://www.superlok.com

PAGE 2 OF 6

## 2. Features of High Pressure Check valves

SHCV High-pressure Check Valve

- Cracking pressure fixed from 1/3 to 28psi(0.02 to 1.7bar)
- Variety of end connections
- 316 stainless steel body material as standard

## 3. Description

	SHCV1	SHCV2	SHCV3
Working Pressure for ECE R110 TYPE	260 bar	260 bar	260 bar
Temperature rating	-40 to 120℃	-40 to 120℃	-40 to 120℃
Body material 316 Stainless Steel		316 Stainless Steel	316 Stainless Steel
Port Connection	1/8" to 1/4", 6mm	3/8" to 1/2" and 8mm to 12mm	3/4" to 1" and 22mm to 25mm
Orifice	4.8mm	7.8mm	15mm
Cracking Pressure	1/3 to 25psi (0.02 to 1.7bar)	1/3 to 25psi (0.02 to 1.7bar)	1/3 to 25psi (0.02 to 1.7bar)
Cv Max	0.67	1.8	4.7

## 4. Working Pressure and MAWP

S .			
Valve Name	Working Pressure		
vaive Name	for ECE R110 TYPE		
High-pressure Check Valve	260 bar		

#### 5. Material Standard

Material Grade	Bar Stock	Forgings	
216 Chaimlean Chaol	ASTM A276, A479	ASTM A182	
316 Stainless Steel	ASME SA479	ASME SA182	



Vehicle / Component Model : HIGH-PRESSURE CHECK VALVE (SHCV Series)

Information Document No. : BMT-CNG-120717-03

Date : 01-12-2011

Description : CNG Component approval as per ECE R110

## **76** BMT CO., LTD

21-1, Bukjeong-dong, Yangsan-si, Gyeongsangnam-do, 626-110 S.Korea Tel: 82-55-783-1000 Fax: 82-55-783-1110

http://www.superlok.com

PAGE 3 OF 6

#### 6. Non-Metallic Materials

### 6.1 O-ring

Elastomer base	EPDM	
Hardness Shore A Durometer	70 +/-5	
Tensile Strength	7.5 MPa	

## 6.2 Seat & Packing

Chemical Designation	Tensile Strength		
Polyterafluoroethylene (PTFE)	20MPa		
Poly ether ether ketone (PEEK)	80MPa		

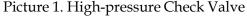
#### 7. Manufacturer's Statement

The samples, which have been presented for evaluation, are made during mass production according to the presented documents.

We, as the producer of SUPERLOK T&S VALVE, carry on our own responsibility - the production process guarantees the parameter stability & unchanging and outlet inspection guarantee. SUPELOK T&S VALVE will accomplish permanently the requirements which are specified by our instruction.

## 8. Pictures of High-pressure Check Valve







Vehicle / Component Model : HIGH-PRESSURE CHECK VALVE (SHCV Series)

Information Document No. : BMT-CNG-120717-03

Date : 01-12-2011

Description : CNG Component approval as per ECE R110

## **%** BMT CO., LTD

21-1, Bukjeong-dong, Yangsan-si, Gyeongsangnam-do, 626-110 S. Korea Tel<br/>: 82-55-783-1000 Fax: 82-55-783-1110

http://www.superlok.com

PAGE 4 OF 6

## 9. Drawings

NO TITLE		DWG No.		
1 High-pressure Check Valve		111124-01-114-04 (Rev.A)		
2 Type Approval Mark		111124-01-114-07 (Rev.A)		



Vehicle / Component Model : HIGH-PRESSURE CHECK VALVE (SHCV Series)

Information Document No. : BMT-CNG-120717-03

Date : 01-12-2011

Description : CNG Component approval as per ECE R110

HEX H  E-MARK  LASER MARKING
------------------------------



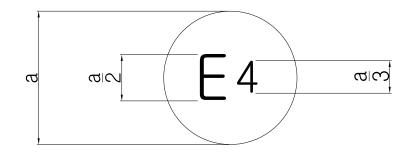
Unit : mm

PART NO.	END CONNECTION	L	H (HEX)	D	Q'TY	WORKING PRESSURE for ECE R110 TYPE	MAX WORKING PRESSURE
SHCV1-M4N-10P-N	1/4" MALE NPT	55.1	17.5	4.8	6 EA	260 bar	414 bar
SHCV2-M8N-10P-N	1/2" MALE NPT	69.3	26.9	7.8	6 EA	260 bar	414 bar
SHCV3-S12-10P-N	3/4" SUPERLOK	89.4	41.3	15	6 EA	260 bar	344 bar

NO.	DESCRIPTION	MATERIAL	Q'TY	REMARK
1	INNET BODY	SS 316	1	
2	OUTLET BODY	SS 316	1	
3	POPPET	SS 316+ EPDM	1	
4	POPPET STOPPER	SS 316	1	
5	O-RING	EPDM	1	
6	PACKING	PTFE	1	
7	SPRING	SS 304	1	

Α	24.NOV.11	Issue	d for Approval	C.S.RA	S.M.LEE	J.H.LIM	
Rev.	Issue Data	D	escription	Originator	Checked	Approved	
PURCH	ASER						
CLIEN	Т						
OLILIV							
PROJECT NAME			-				
PROJECT NO.		-					
PO. NO.			_				
MFR. MODEL/TYPE			SHCV SERIES				
VALVE							
VALVE	NAME		HIGH PRESSURE CHECK VALVE				
TAG NO.			-				
DRAWING NO.		111124-01-114-04					
GENER	ΔΙ						
ARRANGEMENT DRAWING			6	BMT	Co.,	Ltd.	
for VALVE					,		

NO.	DESCRIPTION	MATERIAL	Q'TY	REMARK



\*Approval mark Drawing\*

# 110 R-XXXXXX

 $a \ge 8mm$ 



Α	24.NOV.11	Issue	d for Approva	al C.S.RA	S.M.LEE	J.H.LIM	
Rev.	Issue Data	D	escription	Originator	Checked	Approved	
PURCH	IASER						
CLIEN	Т						
PROJECT NAME		-					
PROJECT NO.		_					
PO. NO.		-					
MFR.	MODEL/TYPE		_				
VALVE			_				
<b>T</b> 10.11							
TAG NO.			-				
DRAWING NO.			111124-01-1	14-07			
GENER ARRAN	IGEMENT DRAWII	١G	~	вмт	Co.,	Ltd.	

**No.:** IN110-A0-120036

Dated: 16/07/2012 ECE Regulation No.110



Type : High-Pressure Check valve (SHCV Series)

Manufacturer : BMT CO., LTD

### **Test Report**

AGREEMENT CONCERNING THE ADOPTION OF UNIFORM TECHNICAL PRESCRIPTIONS FOR WHEELED VEHICLES, EQUIPMENT AND PARTS WHICH CAN BE FITTED AND/OR BE USED ON WHEELED VEHICLES AND THE CONDITIONS FOR RECIPROCAL RECOGNITIONOF APPROVALS GRANTED ON THE BASIS OF THESE PRESCRIPTIONS

# UNIFORM PROVISIONS CONCERNING THE APPROVAL OF: SPECIFIC COMPONENTS OF MOTOR VEHICLES USING COMPRESSED NATURAL GAS (CNG) IN THEIR PROPULSION SYSTEM;

**ECE-R 110** 

as last amended Revision 1 – Amendment 1 - Amendment 2

Including Supplement 9 to Regulation No. 110 – Date of entry into force: 19 August

2010

	Approval status						
	Number of approval						
	Previous Approval: Nil						
ECE	Current Approval No. E4-110R-000309						

**No.:** IN110-A0-120036



Mobilität

Dated: 16/07/2012 ECE Regulation No.110

Type : High-Pressure Check valve (SHCV Series)

Manufacturer : BMT CO., LTD

0.0	General		
0.1	Make	:	SUPERLOK T&S VALVES
0.2	Manufacturer's name and address	:	BMT CO., LTD 21-1, Bukjeong-dong, Yangsan-si, Gyeongsangnam-do, 626-110 S.Korea
0.3	Type and Commercial Description	:	High-Pressure Check valve (SHCV Series) (SHCV1, SHCV2, SHCV3 Series)
0.4	Working Pressure	:	260 bar Class 0
1.0	Test information		
1.1	Test Objects	:	High Pressure Check valve
1.2	Test dates	:	May'2012-June2012
1.3	Equipment /facilities used	:	The test equipment and facilities used were in compliance with the requirements of the Standards

## 2.0 Equipment used

	Equipment	Make/Model	Calibration Validity
2.1	Salt Chamber	CM Enviro	Jan'13
2.2	Over Pressure Test	Praj	Dec'12
2.3	Hot Chamber	S A Electrical	Feb'13
2.4	Cold Chamber	Praj	Dec'12
2.5	Ammonia Chamber	Praj	Dec'12
2.6	Temperature cyclic test setup	ARAI	Dec'12

**No.:** IN110-A0-120036

Dated: 16/07/2012 ECE Regulation No.110



Type : High-Pressure Check valve (SHCV Series)

Manufacturer : BMT CO., LTD

## **High-Pressure Check Valve**

PART NO.	END CONNECTION	L	H (HEX)	D	Q'TY	WORKING PRESSURE for ECE R110 TYPE	WAX WORKING PRESSURE
SHCV1-M4N-10P-N	1/4" MALE NPT	55.1	17.5	4.8	6 EA	260 bar	414 bar
SHCV2-M8N-10P-N	1/2" MALE NPT	69.3	26.9	7.8	6 EA	260 bar	414 bar
SHCV3-S12-10P-N	3/4" SUPERLOK	89.4	41.3	15	6 EA	260 bar	344 bar

#### **Conclusion of matrix:**

BMT produces check Valves as provided in the matrix. Based on the above information and analyzing, a WCC is obtained and valve SHCV1-M4N-10P-N (Low fitting and orifice size) and SHCV3-S12-25P (High fitting and orifice size) are taken for testing, hence all other valves which fall within the matrix need not be tested.

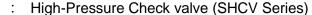
#### **List of Enclosures:**

**Enclosure 1: Information Document and Drawings** 

Enclosure 2: Results of Test

**No.:** IN110-A0-120036

Dated: 16/07/2012 ECE Regulation No.110



Manufacturer : BMT CO., LTD



## 3.0 Statement of conformity:

Type

The type described in this test report and the appendices attached are in compliance with the Test Specification mentioned above.

The Test Report comprises pages 1 to 7.

The Test Report shall be reproduced and published in full only and by the client only. It shall be reproduced partially with the written permission of the Test Laboratory only.

#### **TEST LABORATORY**

TÜV NORD Mobilität GmbH & Co. KG IFM - Institut für Fahrzeugtechnik und Mobilität, Adlerstr. 7, 45307 Essen

Designated Technical Service RDW No. 99050016

Pune, India. 17.07.2012

Yeshwant Ambure

Project Leader

Mogale.

M. S. Ogale

**Head Homologation** 

Test Report No.: IN110-A0-120036

Dated: 16/07/2012 ECE Regulation No.110



Type : High-Pressure Check valve (SHCV Series)

Manufacturer : BMT CO., LTD

List of modifications		Appendix 1
More details for application of	: Date	:
Correction of	: -	
Modification of	: -	
Addition of	: -	
Deletion of	: -	

## **%** BMT CO., LTD

21-1, Bukjeong-dong, Yangsan-si, Gyeongsangnam-do, 626-110 S.Korea Tel: 82-55-783-1000 Fax: 82-55-783-1110

http://www.superlok.com

PAGE 1 OF 6

This is for Type Approval of ECE Regulation 110 (CNG) for Specific Components of Vehicles

## INFORMATION DOCUMENT No: BMT-CNG-120717-03

Essential Characteristics of the CNG Component

1.1 Trade Name or Mark: SUPERLOK T&S VALVES

1.2 Maker name and Address: BMT CO., LTD

21-1, Bukjeong-dong, Yangsan-si, Gyeongsangnam-do, 626-110 South Korea

1.3 Type/General commercial description:

SHCV SERIES / HIGH-PRESSURE CHECK VALVE

1.4 Working Pressure(s):

VALVE NAME	Working Pressure for ECE R110 TYPE	
High-pressure Check valve	260 bar	

1.5 Description and Drawing: See attached document

1.6 Material: 316 Stainless steel

1.7 Operating temperatures:

VALVE NAME	Temperature rating
High-pressure Check valve	-40℃ to 120℃

1.8 Remarks: Non-return valve(s)

Vehicle / Component Model : HIGH-PRESSURE CHECK VALVE (SHCV Series)

Information Document No. : BMT-CNG-120717-03

Date : 01-12-2011

Description : CNG Component approval as per ECE R110

## **BMT CO., LTD**

21-1, Bukjeong-dong, Yangsan-si, Gyeongsangnam-do, 626-110 S.Korea Tel: 82-55-783-1000 Fax: 82-55-783-1110

http://www.superlok.com

PAGE 2 OF 6

## 2. Features of High Pressure Check valves

SHCV High-pressure Check Valve

- Cracking pressure fixed from 1/3 to 28psi(0.02 to 1.7bar)
- Variety of end connections
- 316 stainless steel body material as standard

## 3. Description

	SHCV1	SHCV2	SHCV3
Working Pressure for ECE R110 TYPE	260 bar	260 bar	260 bar
Temperature rating	-40 to 120℃	-40 to 120℃	-40 to 120℃
Body material	316 Stainless Steel	316 Stainless Steel	316 Stainless Steel
Port Connection	1/8" to 1/4", 6mm	3/8" to 1/2" and	3/4" to 1" and
Fort Connection		8mm to 12mm	22mm to 25mm
Orifice	4.8mm	7.8mm	15mm
Cua alsin a Duaganna	1/3 to 25psi	1/3 to 25psi	1/3 to 25psi
Cracking Pressure	(0.02 to 1.7bar)	(0.02 to 1.7bar)	(0.02 to 1.7bar)
Cv Max	0.67	1.8	4.7

## 4. Working Pressure and MAWP

Valve Name	Working Pressure for ECE R110 TYPE	
High-pressure Check Valve	260 bar	

### 5. Material Standard

Material Grade	Bar Stock	Forgings
217 Clair 1 Clas 1	ASTM A276, A479	ASTM A182
316 Stainless Steel	ASME SA479	ASME SA182

Vehicle / Component Model : HIGH-PRESSURE CHECK VALVE (SHCV Series)

Information Document No. : BMT-CNG-120717-03

Date : 01-12-2011

Description : CNG Component approval as per ECE R110

## **76** BMT CO., LTD

21-1, Bukjeong-dong, Yangsan-si, Gyeongsangnam-do, 626-110 S.Korea Tel: 82-55-783-1000 Fax: 82-55-783-1110

http://www.superlok.com

PAGE 3 OF 6

#### 6. Non-Metallic Materials

### 6.1 O-ring

Elastomer base	EPDM
Hardness Shore A Durometer	70 +/-5
Tensile Strength	7.5 MPa

## 6.2 Seat & Packing

Chemical Designation	Tensile Strength
Polyterafluoroethylene (PTFE)	20MPa
Poly ether ether ketone (PEEK)	80MPa

#### 7. Manufacturer's Statement

The samples, which have been presented for evaluation, are made during mass production according to the presented documents.

We, as the producer of SUPERLOK T&S VALVE, carry on our own responsibility - the production process guarantees the parameter stability & unchanging and outlet inspection guarantee. SUPELOK T&S VALVE will accomplish permanently the requirements which are specified by our instruction.

## 8. Pictures of High-pressure Check Valve



Picture 1. High-pressure Check Valve

Vehicle / Component Model : HIGH-PRESSURE CHECK VALVE (SHCV Series)

Information Document No. : BMT-CNG-120717-03

Date : 01-12-2011

Description : CNG Component approval as per ECE R110

## **%** BMT CO., LTD

21-1, Bukjeong-dong, Yangsan-si, Gyeongsangnam-do, 626-110 S. Korea Tel<br/>: 82-55-783-1000 Fax: 82-55-783-1110

http://www.superlok.com

PAGE 4 OF 6

## 9. Drawings

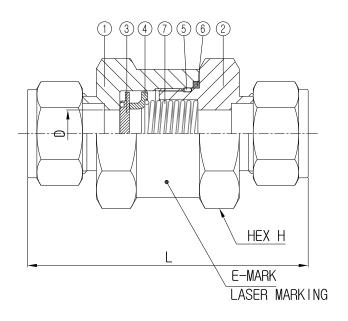
NO	TITLE	DWG No.
1	High-pressure Check Valve	111124-01-114-04 (Rev.A)
2	Type Approval Mark	111124-01-114-07 (Rev.A)

Vehicle / Component Model : HIGH-PRESSURE CHECK VALVE (SHCV Series)

Information Document No. : BMT-CNG-120717-03

Date : 01-12-2011

Description : CNG Component approval as per ECE R110



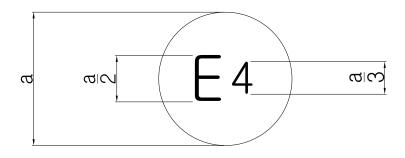
ш	n	+	•	mn
	11	ı		111111

PART NO.	END CONNECTION	L	H (HEX)	D	Q'TY	WORKING PRESSURE for ECE R110 TYPE	MAX WORKING PRESSURE
SHCV1-M4N-10P-N	1/4" MALE NPT	55.1	17.5	4.8	6 EA	260 bar	414 bar
SHCV2-M8N-10P-N	1/2" MALE NPT	69.3	26.9	7.8	6 EA	260 bar	414 bar
SHCV3-S12-10P-N	3/4" SUPERLOK	89.4	41.3	15	6 EA	260 bar	344 bar

NO.	DESCRIPTION	MATERIAL	Q'TY	REMARK
1	INNET BODY	SS 316	1	
2	OUTLET BODY	SS 316	1	
3	POPPET	SS 316+ EPDM	1	
4	POPPET STOPPER	SS 316	1	
5	O-RING	EPDM	1	
6	PACKING	PTFE	1	
7	SPRING	SS 304	1	

				_				
A	24.NOV.11	Issue	d for Approval	C.S.RA	S.M.LEE	J.H.LIM		
Rev.	Issue Data	D	escription	Originator	Checked	Approved		
PURCH	ASER							
CLIEN	т							
OLIEN	1							
PR0JE	CT NAME		-					
PROJE	CT NO.		-					
PO. N	0.		-					
MFR. MODEL/TYPE			01101/ 050150	SHCV SERIES				
VALVE								
VALVE	NAME		HIGH PRESSURE CHECK VALVE					
TAG NO.			-					
DRAWING NO.			111124-01-114-04					
GENER	AL IGEMENT DRAWII	NG.	*	вмт	Co	I +d		
for V		NG	•	DMI	CO.,	Lta.		

NO.	DESCRIPTION	MATERIAL	Q'TY	REMARK



\*Approval mark Drawing\*

110 R-XXXXXX

 $a \ge 8mm$ 

Α	24.NOV.11	Issue	d for Appr	oval	C.S.RA	S.M.LEE	J.H.LIM
Rev.	Issue Data	D	escription		Originator	Checked	Approved
PURCH	ASER						
OL LEN	т						
CLIEN	l						
PR0JE	CT NAME		-				
PR0JE	CT NO.		-				
PO. N	0.		-				
MED	MODEL/TYPE						
WALVE			-				
VALVE	NAME		_				
TAG N	0.		-				
DRAWI	NG NO.		111124-0	1-114-	07		
	IAL IGEMENT DRAWII	NG		7	вмт	Co.,	Ltd.

Manufacturer: BMT CO., LTD

Test Report No IN110-A0-120036

Component type:

High-Pressure Check Valve

SHCV Series

Technical Report Enclosure 2 Page 1 of 8



## **RECORD OF TEST ON**

CNG Check valve as regards to Test and performance requirements, as per standard ECE R 110

0.1	Observer:	Place : ARAI, Pune and Praj Lab
	Mr. M.S. Ogale	
	Mr. Yeshwant Ambure	
0.2	Operator :-	Test date:- May'2012-June'2012
	Mr. Dekate, ARAI	
	Ashok Bhagat, Praj Lab	
0.3	Customer	BMT CO., LTD
		21-1, Bukjeong-dong, Yangsan-si,
		Gyeongsangnam-do,
		626-110 S.Korea
1.0	Component under test	High-pressure Check Valve
		SHCV1-M4N-10P-N and SHCV3-S12-25P-N
2.0	Manufacturer's Specification	
2.1	Trademark or Trade name	SUPERLOK T&S VALVES
2.2	Model name and number	High-pressure Check valve (SHCV Series)
		(SHCV1, SHCV2, SHCV3)
2.3	Manufacturers Specification	As attached at Enclosure 1
3.0	Results of Tests	
	General Requirements of standard	Observations
3.1	The materials constituting the non-return valve	Meets the Requirement
	which are in contact with the CNG when	Satisfactory
	operating, shall be compatible with the test	
	CNG. In order to verify this compatibility the	
	procedure described in Annex 5D shall be used.	
3.2	The non-return valve shall be so designed as to	Meets the Requirement
	withstand a pressure of 1.5 times the working	Satisfactory
	pressure (MPa) without leakage and	
	deformation.	
3.3	The non-return valve shall be so designed as to	Meets the Requirement
	be leak-proof (external) at a pressure of 1.5	Satisfactory
	times the working pressure (MPa) (see Annex 5B).	

Manufacturer: BMT CO., LTD

Test Report No IN110-A0-120036 Technical Report

Component type:

High-Pressure Check Valve

SHCV Series

Enclosure 2 Page 2 of 8



3.4	The non-return valve, being in the normal	Meets the Requirement
	position of use specified by the manufacturer, is	Satisfactory
	submitted to 20,000 operations; then it is	
	deactivated. The non-return valve shall remain	
	leak-proof (external) at a pressure of 1.5 times	
	the working pressure (MPa) (see Annex 5B).	
3.5	The non-return valve shall be so designed to	Meets the Requirement
	operate at temperatures as specified in Annex	Satisfactory
	5O.	
3.6	The non-return valve has to comply with the test	Meets the Requirement
	procedures for the Class component determined	Satisfactory
	according to the scheme in Figure 1-1 of	
	paragraph 2 of this Regulation.	

4.0	Specific	test requirer	nents	
4.1	Overpre	essure Test:		
	A CNG	containing co	omponent shall withstand	Observations:
	without	any visible	evidence of rupture or	
	permane	ent distortion a	hydraulic pressure of 1.5	Water used as test medium.
	times t	he working	pressure (MPa) during	No leakage observed at 1.5 times working
	minimal	3 minutes at r	oom temperature with the	pressure of 390 bar
	outlet of	the high-pres	ssure part plugged. Water	
	or any	other suitable	e hydraulic fluid may be	Meets the Requirement
	used as	a test medium	<b>).</b>	Satisfactory
	Class	Working	Test pressure	
	pressure			
	Class 0	3000 <p<2< th=""><th>1.5times working</th><th></th></p<2<>	1.5times working	
	6000 pressure		pressure	
	Working pressure: 260 bar			
	2. Test Pressure: 390 bar			

## 4.2 **EXTERNAL LEAKAGE TEST**

A component shall be free from leakage through stem or body seals or other joints, and shall not show evidence of porosity in casting when tested as described in the tests below.

The test shall be performed at the following conditions:

- (a) at room temperature at pressure of 390 bar
- (b) at the minimum operating temperature: -40°C at pressure of 390 bar
- (c) at the maximum operating temperature: +120°C at pressure of 390 bar

Manufacturer: BMT CO., LTD Test Report No IN110-A0-120036 Technical Report

Component type:

High-Pressure Check Valve

SHCV Series

Enclosure 2 Page 3 of 8



Equipment under test will be connected to a source of aerostatic pressure. An automatic valve and a pressure gauge having a pressure range of not less than 1.5 times nor more than 2 times the test pressure is to be installed in the pressure supply piping. The sample is subjected to the gas pressure equal to working pressure. The sample should be submerged in water to detect leakage or any other equivalent test method Test carried out under following conditions Requirements:

The external leakage must be lower than the requirements stated in the annexes or if no requirements are mentioned the external leakage shall be lower than 15 cm3 /hour.

## 4.2.1 Room temperature test

#### Requirements: Observations: A CNG containing component shall not leak more No Leakage Observed. than 15 cm3/hour with the outlet plugged when submitted to a gas pressure, at room temperature Meets the Requirement

## 4.2.2 Maximum operating temperature test

## Requirements: A CNG containing component shall not leak more No Leakage Observed. than 15 cm3/hour with the outlet plugged when submitted to a gas pressure at the maximum operating temp of 120°C, after conditioning the Satisfactory

#### **Observations:**

Satisfactory

Meets the Requirement

## component for 8 hours at 120°C 4.2.3 Minimum operating temperature test

## Requirements:

A CNG containing component shall not leak more than 15 cm3/hour with the outlet plugged when submitted to a gas pressure, at the minimum Meets the Requirement operating temp of -40°C, after conditioning the Satisfactory component for 8 hours at -40°C

#### Observations:

No Leakage Observed.

#### 4.3 Internal Leakage test

The seat of the valves, when in the closed position, shall be free from leakage at any aerostatic pressure between 0 to 1.5 times the working pressure (kPa).

The internal leakage tests are conducted with the inlet of the sample valve connected to a source of aerostatic pressure, the valve in the closed position, and with the outlet open. An automatic valve and a pressure gauge having a pressure range of not less than 1.5 times nor more than 2 times the test pressure is to be installed in the pressure supply piping. The pressure gauge is to be installed between the automatic valve and the sample under test. While under the applied test pressure, observations for leakage are to be made with the open outlet submerged in water unless otherwise indicated.

BMT CO., LTD Manufacturer:

Test Report No IN110-A0-120036 Technical Report

High-Pressure Check Valve

Enclosure 2



Component type:

Test Condition:

Test Pressure: 390 bar

SHCV Series Page 4 of 8

> No Leakage observed. Meets the Requirement

Satisfactory

Observations:

4.4	Durability Test			
	The component shall be connected to a source of pressurized dry air or nitrogen by means of a suitable fitting and subjected to the number of cycles specified for that specific component. A cycle shall consist of one opening and one closing of the component within a period of not less than 10±2 seconds.			
4.4.1	Room temperature cycling:			
	Requirements: The component shall be operated through 96	Observations: No leakage Observed		
	percent of the total cycles at room temperature and at rated service pressure. During the off	Meets the requirement		
	cycle the downstream pressure of the test fixture should be allowed to decay to 50 per	Satisfactory		
	cent of the test pressure. After that, the components shall comply with the leakage test of Annex 5B at room temperature. It is allowed			
	to interrupt this part of the test at 20 per cent intervals for leakage testing.			
4.4.2				
	Requirements:	Observations:		
	The component shall be operated through 2 percent of the total cycles at the appropriate	No leakage Observed		
	maximum temperature specified at rated service pressure. The component shall comply	Meets the requirement		
	with the leakage test of Annex 5B at the appropriate maximum temperature at the completion of the high temperature cycles.	Satisfactory		
4.4.3	Low temperature cycling:			
	Requirements:	Observations:		
	The component shall be operated through 2	No leakage Observed		
	per cent of the total cycles at the appropriate minimum temperature specified at rated service pressure. The component shall comply	Meets the requirement		
	with the leakage test of Annex 5B at the appropriate minimum temperature specified at the completion of the low temperature cycles.	Satisfactory		

Manufacturer: BMT CO., LTD

Test Report No IN110-A0-120036 Technical Report

Component type:

High-Pressure Check Valve

**SHCV Series** 

Enclosure 2 Page 5 of 8



## 4.5 CNG Compatibility Test

A synthetic part in contact with CNG shall not show excessive volume change or loss of weight. Resistance to n-pentane according to ISO 1817 with the following conditions:

(a) medium: n-pentane

(b) temperature: 23  $^{\circ}$ C (tolerance acc. to ISO 1817)

(c) immersion period: 72 hours

## Requirements:

maximum change in volume 20 percent After storage in air with a temperature of 40 °C for a period of 48 hours the mass compared to the original value may not decrease more than 5 percent.

Observations:

	Sample	Change in V	olume	Change i		
Sr.	Identification	in %		Mass in %		Remark
No.	Mark	Specified Value	Observed	Specified	Observed	
			Value	Value	Value	
1	PTFE	20 Max.	0.06	- 5 % Max	-0.2	OK
2	PEEK	20 Max	0.07	- 5 % Max	-0.01	OK
3	'O' ring	20 Max	2.5	- 5 % Max	- 3.48	OK

Meets the requirements

Satisfactory

4.6	CORROSION RESISTANCE TEST					
4.6.1	Requirements:					
	A metal CNG containing component shall comply with the leakage tests, after submitting it to					
	144 hours salt sp	ray test with all connections	s clo	sed. Solution: 5% NaC	CI in 95% distilled water by	
	weight. External l	eakage test carried out at	roor	n temp/ at 120°C / at -	40°C and internal leakage	
	test carried out at	room temperature				
	Observation: No	Observation: No corrosion observed				
	Meets the Requirement					
	Satisfactory					
4.6.2	External leakage test after corrosion resistance test					
	Test Conditions	Room Temp	Lo	w Temp	High Temp	
		30° C at 390 bar	-40	0° C at 390 bar	+120°C at 390 bar	
	Observations	No Leakage Observed	No	Leakage Observed	No Leakage Observed	
		Meets the Requirement				
		Satisfactory				
4.6.2	Internal Leakage	rnal Leakage Test after corrosion resistance test				
	Internal Leak tes	est at room temperature as per Observations: No leakage observed.			akage observed.	
	Annex 5C	Annex 5C			Meets the requirements	
				Satisfactory.		

Manufacturer: BMT CO., LTD

Test Report No IN110-A0-120036

Component type:

High-Pressure Check Valve

**SHCV Series** 

Technical Report Enclosure 2 Page 6 of 8



## 4.7 Resistance to dry heat

- 1. The test has to be done in compliance with ISO 188. The test piece has to be exposed to air at a temperature equal to the maximum operating temperature for 168 hours.
- 2. The allowable change in tensile strength should not exceed 25 per cent. The allowable change in ultimate elongation shall not exceed the following values:
- -Maximum increase 10 per cent
- -Maximum decrease 30 per cent

## Observations:

0030	Observations.						
Sr.	Sample	Change in Ter	nsile strength in	Change in elongation %		Remark	
No.		%					
		Specified	Observed	Specified	Observed Value		
		Value	Value	Value			
1	PTFE	+25 Max	9.20	+10	-0.64	OK	
2	PEEK		2.61	-30	- 27.3	OK	
3	O-Ring EPDM		12.37		-17.50	OK	

Meets the requirements satisfactory

Annex 5C

Internal Leak test at room temperature as per

4.8	Temperature cyclic test						
	A non metallic part containing CNG shall comply with the leakage tests mentioned in Annexes						
	5B and 5C after having been submitted to 96 hours temperature cycle from the minimum						
	operating temperating	erature up to the maximu	um operating temperature	with a cycle time of 120			
	minutes, under i	maximum working pressure	Э				
	Observations:						
4.8.1	External leakage test after temperature cyclic test						
	Test	Room Temp	Low Temp	High Temp			
	Conditions	30°C at 390 bar	-40° C at 390 bar	+120°C at 390 bar			
	Observations	No Leakage observed	No Leakage Observed	No Leakage Observed			
		Meets the Requirement					
		Satisfactory					
4.8.2	Internal Leakage Test after temperature cyclic test						

Observations: No leakage observed.

Meets the requirements

Satisfactory.

Manufacturer: BMT CO., LTD Test Report No IN110-A0-120036 Technical Report

High-Pressure Check Valve SHCV Series

Enclosure 2



Component type:

Page 7 of 8

4.9	Vibration Resistance:					
	All components	with moving parts sh	all	Observations:		
	•	ed, continue to operate, a		No Leakage observed.		
	_	component's leakage te				
		vibration in accordance w		Meets the requiremer	nts.	
	the following test					
	Test method			Satisfactory.		
		shall be secured in	an	Canoractory		
	-					
	apparatus and vibrated for 2 hours at 17 Hz with an amplitude of 1.5 mm (0,06 in.) in each of three orientation axes. On completion of 6 hours of vibration the component shall comply					
	with Annex 5C.	r the compensation on all comp	Oly			
4.9.1	External leakage	e test				
4.5.1	External leakage					
	Test Conditions	Room Temp	Lo	w Temp	High Temp	
		30° C at 390 bar	-40	0° C at 390 bar	+120°C at 390 bar	
	Observations	No Leakage Observed	No	Leakage Observed	No Leakage Observed	
		Meets the Requirement				
		Satisfactory				
4.9.2	Internal Leakage Test Internal Leak test at room temperature as per Annex 5C					
				er Observations: No leakage observed.		
				Meets the requirements		
				Satisfactory.		

5.8	OZONE TEST					
	Medium : Ozone Duration: 72 Hours		Hours	Ref Standard: ISO 1431-1		
	Test Temp: 40°C					
	Requirement of Standard					
	The test piece, which has to be	Observation:				
	elongation, shall be exposed to	air at 40C w	ith an ozone	No cracks observed at		
	concentration of 50 parts per hundre	ed million during	g 72 hours.	10X Magnification.		
	No cracking of the test piece is allow	red.		Satisfactory.		

Manufacturer: BMT CO., LTD

Test Report No IN110-A0-120036 Technical Report

Component type:

High-Pressure Check Valve

**SHCV Series** 

Enclosure 2 Page 8 of 8



## 4.10 The operating temperatures of the Check Valve shall be classified as per the table given below

#### **ANNEX 50 - OPERATING TEMPERATURES**

·	Engine compartment	Assembled on the engine	On board
Moderate	- 20 ° C + 105 ° C	- 20 ° C * 120 ° C	- 20 ° C + 85 ° C
Cold	- 40 ° C † 105 ° C	- 40 ° C † 120 ° C	- 40 ° C † 85 ° C

Requirement:	Observation:
The Check Valve should meet operating	The High Pressure Check Valve
temperature require as given in the table	Type: SHCV1-M4N-10P-N and SHCV3-S12-25P-N
annex 50	has the temperature range of -40°C to +120°C.
	The Check Valve meets the test requirements when
	subjected to all relevant tests with this temperature.

**5.0 Conclusion:** High-Pressure Check Valve SHCV Series as described in the information document as above meets the requirement of Regulation ECE R110.

Yeshwant Ambure

**Project Leader** 

M. S. Ogale

**Head Homologation**