

Documents regarding Approval of

CNG Manual Valve of class 0 Of BMT Co. Ltd. Make

Approval number: **E4-110R-000307-00**

Report No: IN110-A0-120034 Dated 16-July-2012

Name of technical service TÜV NORD Mobilität GmbH & Co. KG

Institut für Fahrzeugtechnik und

Mobilität

Adlerstr. 7

D-45307 Essen

CONTENTS

Sr.	Main Documents	Enclosures	Appendixes/	Page Nos.
No.			enclosures	
1	Communication Document	E4-110R-000307-00		1-4 of 28
2	Attachment 01	Information Document	and Drawings.	5-10 of 28
3	Brief report	IN110-A0-120034 Date	d 16-July-2012	11-15 of 28
4	Enclosure 01	Information Document	and Drawings.	16-21 of 28
5	Enclosure 03	Technical Test Report		22-28 of 28





THE NETHERLANDS (NEDERLAND)





COMMUNICATION

Concerning (1):

- approval granted
- -approval extended
- approval refused
- approval withdrawn
- -production definitely discontinued

of a type of CNG component pursuant to Regulation number 110.

RDW

Approval number: E4-110R-000307 **Extension number: 00**

- 1. CNG component considered:
 - Container(s) or cylinder(s) (1)
 - Pressure indicator
 - Pressure relief valve
 - Automatic valve(s)
 - Excess flow valve
 - Gas-tight housing
 - Pressure regulator(s)
 - Non-return valve(s)
 - Pressure relief device
 - Manual valve
 - Flexible fuel lines
 - Filling unit or receptacle
 - Gas injector(s)
 - Gas flow adjuster
 - Gas/air mixer
 - Electronic control unit
 - Pressure and temperature sensor(s)
 - CNG filter(s)
- 2. Trade name or mark



: SUPERLOK T&S VALVES High Pressure Ball Valve (SCBV3601, SCBV3602, SCBV3603)

P.O. Box 777 2700 AT Zoetermeer The Netherlands

Tel. + 31 (0)79 345 81 43 Fax + 31 (0)79 345 80 43 www.rdw.nl

Vehicle Approval and Information

Approval number: E4-110R-000307

Extension number: 00

Manufacturer's name and address : BMT CO., LTD

21-1, Bukjeong-dong, Yangsan-si,

Gyeongsangnam-do, 626-110 S.Korea

4. If applicable, name and address of

manufacturer's representative

: December'2011

: NA

5. Submitted for approval on

6.

7.

Technical service responsible for conducting approval tests

: TÜV NORD Mobilität GmbH & Co. KG Institut für Fahrzeugtechnik und Mobilität

Adlerstr. 7 D-45307 Essen

Date of report issued by that service : 16-July-2012

8. Number of report issued by that

> service : IN110-A0-120034

: granted/refused/extended/withdrawn (1) 9. Approval

10. Reason(s) of extension (if applicable) : NA

11. Place : ZOETERMEER

12. Date : 06-NOV-2012

13. Signature

14. The documents filed with the application or extension of approval can be obtained upon request.

⁽¹⁾ Strike out what does not apply.

Approval number: E4-110R-000307 Extension number: 00

ADDENDUM

1. Additional information concerning the type-approval of a type of CNG components pursuant to Regulation number 110.

1.1. Container(s) or cylinder(s)

1.1.1. Dimensions1.1.2. Material1.1.2. Not Applicable1.1.3. Not Applicable

1.2. Pressure indicator

1.2.1. Working pressure(s) (2) : Not Applicable 1.2.2. Material : Not Applicable

1.3. Pressure relief valve (discharge valve)

1.3.1. Working pressure(s) (2) : Not Applicable 1.3.2. Material : Not Applicable

1.4. Automatic valve(s)

1.4.1. Working pressure(s) (2) : Not Applicable 1.4.2. Material : Not Applicable

1.5. Excess flow valve

1.5.1. Working pressure(s) (2) : Not Applicable 1.5.2. Material : Not Applicable

1.6. Gas-tight housing

1.6.1. Working pressure(s) (2) : Not Applicable 1.6.2. Material : Not Applicable

1.7. Pressure regulator(s)

1.7.1. Working pressure(s) (2) : Not Applicable 1.7.2. Material : Not Applicable

1.8. Check valve(s) or non-return valve(s)

1.8.1. Working pressure(s) (2) : Not Applicable 1.8.2. Material : Not Applicable

1.9. Pressure relief device (temperature triggered)

1.9.1. Working pressure(s) (2) : Not Applicable 1.9.2. Material : Not Applicable

1.10. Manual valve

1.10.1. Working pressure(s) (2) : 260 bar for consideration of R110

1.10.2. Material : 316 Stainless steel

1.11. Flexible fuel lines

1.11.1. Working pressure(s) (2) : Not Applicable 1.11.2. Material : Not Applicable

1.12. Filling unit or receptacle

1.12.1. Working pressure(s) (2) : Not Applicable 1.12.2. Material : Not Applicable



Approval number: E4-110R-000307 Extension number: 00

1.13. Gas injector(s)
1.13.1. Working pressure(s) (2) : Not Applicable
1.13.2. Material : Not Applicable
1.14. Gas flow adjuster

1.14.1. Working pressure(s) (2) : Not Applicable 1.14.2. Material : Not Applicable

1.15. Gas/air mixer

1.15.1. Working pressure(s) $^{(2)}$: Not Applicable 1.15.2. Material : Not Applicable

1.16. Electronic control unit (CNG-fuelling)

1.16.1. Basic software principles : Not Applicable

1.17. Pressure and temperature sensor(s)

1.17.1. Working pressure(s) (2) : Not Applicable 1.17.2. Material : Not Applicable

1.18. CNG filter(s)

1.18.1. Working pressure(s) (2) : Not Applicable 1.18.2. Material : Not Applicable

(2) Specify the tolerance



% BMT CO., LTD

21-1, Bukjeong-dong, Yangsan-si, Gyeongsangnam-do, 626-110 S.Korea Tel: 82-55-783-1000 Fax: 82-55-783-1110

http://www.superlok.com

PAGE 1 OF 6

This is for Type Approval of ECE Regulation 110 (CNG) for Specific Components of Vehicles

INFORMATION DOCUMENT No: BMT-CNG-120717-01

Essential Characteristics of the CNG Component

1.1 Trade Name or Mark: SUPERLOK T&S VALVES

1.2 Maker name and Address: BMT CO., LTD

21-1, Bukjeong-dong, Yangsan-si, Gyeongsangnam-do, 626-110 South Korea

1.3 Type/General commercial description:

SCBV360 SERIES/HIGH PRESSURE BALL VALVE

1.4 Working Pressure(s):

Valve Name	Working Pressure for ECE R110 TYPE
High-pressure Ball Valve	260 bar

1.5 Description and Drawings: See attached document

1.6 Material: 316 Stainless steel

1.7 Operating temperatures:

Valve Name	Temperature rating
High-pressure Ball Valve	-40℃ to 120℃

1.8 Remarks: Manual valve



Vehicle / Component Model : High-pressure ball Valve (SCBV360 Series)

Information Document No. : BMT-CNG-120717-01

Date : 01-12-2011

Description

: CNG Component approval as per ECE R110

Attachment 01 to Approval No. : E4-110R-000307

76 BMT CO., LTD

21-1, Bukjeong-dong, Yangsan-si, Gyeongsangnam-do, 626-110 S.Korea Tel: 82-55-783-1000 Fax: 82-55-783-1110

http://www.superlok.com

PAGE 2 OF 6

2. Features of High Pressure Ball Valves

SCBV360 High-pressure Ball Valve

- Compact design
- High flow rate with maximum orifice
- Variety of End Connections
- Anti blow-out stem design

3. Description

	High Pressure Ball valve		
Working Pressure for ECE R110 TYPE	260 bar		
Temperature rating	-40°C to 120°C		
Body material	316 Stainless Steel		
Port Connection	1/4" to 1" and 6mm to 25mm		
Orifice	10.0mm to 19.0mm		

4. Working Pressure and MAWP

Valve Name	Working Pressure for ECE R110 TYPE
High Pressure Ball valve	260 bar

5. Material Standard

Material Grade	Bar Stock	Forgings	
316 Stainless Steel	ASTM A276, A479	ASTM A182	
510 Stanness Steel	ASME SA479	ASME SA182	



Vehicle / Component Model : High-pressure ball Valve (SCBV360 Series)

Information Document No. : BMT-CNG-120717-01

Date : 01-12-2011

Description : CNG Component approval as per ECE R110

Attachment 01 to Approval No. : E4-110R-000307

% BMT CO., LTD

21-1, Bukjeong-dong, Yangsan-si, Gyeongsangnam-do, 626-110 S.Korea Tel: 82-55-783-1000 Fax: 82-55-783-1110

http://www.superlok.com

PAGE 3 OF 6

6. Non-Metallic Materials

6.1 O-ring

Elastomer base	EPDM		
Hardness Shore A Durometer	70 +/-5		
Tensile Strength	7.5 MPa		

6.2 Seat & Packing

Chemical Designation	Tensile Strength
Polyterafluoroethylene (PTFE)	20MPa
Poly ether ether ketone (PEEK)	80MPa



Vehicle / Component Model : High-pressure ball Valve (SCBV360 Series)

Information Document No. : BMT-CNG-120717-01

Date : 01-12-2011

Description : CNG Component approval as per ECE R110

Attachment 01 to Approval No. : E4-110R-000307

8 BMT CO., LTD

21-1, Bukjeong-dong, Yangsan-si, Gyeongsangnam-do, 626-110 S.Korea Tel: 82-55-783-1000 Fax: 82-55-783-1110

http://www.superlok.com

PAGE 4 OF 6

7. Manufacturer's Statement

The samples, which have been presented for evaluation, are made during mass production according to the presented documents.

We, as the producer of SUPERLOK T&S VALVE, carry on our own responsibility - the production process guarantees the parameter stability & unchanging and outlet inspection guarantee. SUPELOK T&S VALVE will accomplish permanently the requirements which are specified by our instruction.

8. Pictures of High Pressure Ball Valves



Picture 1. SCBV360 High Pressure Ball Valve

9. Drawings

NO	TITLE	DWG No.
1	SCBV360 High Pressure Ball Valve	111124-01-114-01 (Rev.A)
2	Type Approval Mark	111124-01-114-07 (Rev.A)

Vehicle / Component Model Information Document No.

: High-pressure ball Valve (SCBV360 Series) : BMT-CNG-120717-01 : 01-12-2011

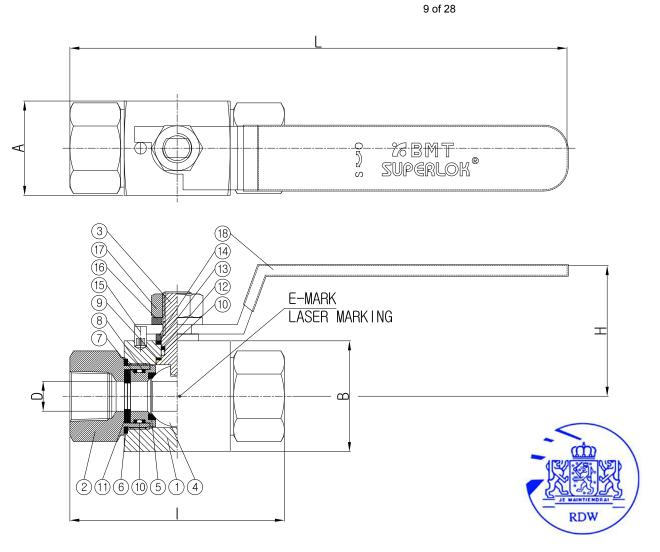
Date

Description : CNG Component approval as per ECE R110

Attachment 01 to Approval No. : |

: CNG Component approval as per ECE R110 : E4-110R-000307





Un	i	t	:	mm

										Unit . IIIII
PART NO.	END CONNECTION	А	В	L	1	Н	D	Q'TY	WORKING PRESSURE for ECE R110 TYPE	MAX WORKING PRESSURE
SCBV3601-S4	1/4" SUPERLOK	32	38	161.3	91.6	44.5	4.8	2 EA	260 bar	414 bar
SCBV3601-M8N	1/2" MALE NPT	32	38	162.5	94	44.5	10	2 EA	260 bar	414 bar
SCBV3601-F6N	3/8" FEMALE NPT	32	38	153.5	76	44.5	10	2 EA	260 bar	414 bar
SCBV3602-S10	5/8" SUPERLOK	40	47	220.3	109.6	55.4	12.7	2 EA	260 bar	414 bar
SCBV3602-M12N	3/4" MALE NPT	40	47	218	105	55.4	12.7	2 EA	260 bar	414 bar
SCBV3602-F8N	1/2" FEMALE NPT	40	47	208	85	55.4	12.7	2 EA	260 bar	414 bar
SCBV3603-S16	1" SUPERLOK	50	54	230.4	130	59	19	2 EA	260 bar	414 bar
SCBV3603-M16N	1" MALE NPT	50	54	229.3	127.6	59	19	2 EA	260 bar	414 bar
SCBV3603-F12N	3/4" FEMALE NPT	50	54	220	108	59	19	2 EA	260 bar	414 bar

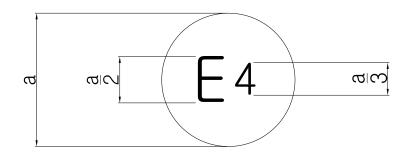
Attachment 01 to approval No. E4-110R-000307

Page 5 of 6

NO	DESCRIPTION	MATERIAL	Q'TY	REMARK
1	BODY	SS 316	1	
2	EMD CONNECTION	SS 316	2	
3	STEM	SS 316	1	
4	BALL	SS 316	1	
5	SEAT	PEEK	2	
6	CONNECTOR SEAL	PTFE	2	
7	SEAT RETAINER	SS 316	2	
8	BACKUP-RING	PTFE	4	
9	THRUST WASHER	PEEK	1	
10	O-RING	EPDM	3	
11	DISC SPRING	SS 304	4	
12	STEM BACKUP-RING	PTFE	1	
13	PACKING	PTFE	1	
14	PACKING GLAND	SS 316	1	
15	STOP PIN	SS 316	1	
16	PLAN WASHER	SS 304	1	
17	NUT	SS 304	1	
18	HANDLE	SS 304	1	

				_			
Α	24.NOV.11	Issue	d for Approval	C.S.RA	S.M.LEE	J.H.LIM	
Rev.	Issue Data	D	escription	Originator	Checked	Approved	
PURCH	ASER						
CLIEN	Т						
OLILIV	1						
PROJECT NAME			-				
PROJECT NO.		-					
PO. N	0.		-				
MFR	MODEL/TYPE		SCBV360 SERIE	:0			
VALVE			HIGH PRESSURE				
			THAT THEODOTE	. Office vitale			
TAG N	0.		-				
DRAWI	NG NO.		111124-01-114	-01			
GENER	AL						
ARRAN for V	IGEMENT DRAWII 'ALVE	NG	7	BMT	Co.,	Ltd.	

NO.	DESCRIPTION	MATERIAL	Q'TY	REMARK



Approval mark Drawing

110 R-XXXXXX

 $a \ge 8mm$



Α	24.NOV.11	Issue	d for Appr	oval	C.S.RA	S.M.LEE	J.H.LIM
Rev.	Issue Data	De	escription		Originator	Checked	Approved
PURCH	ASER						
CLIEN	T						
DDO IE	OT NAME						
	CT NAME		-				
	CT NO.		_				
PO. N	0.		-				
MFR.	MODEL/TYPE		-				
VALVE	NAME		-				
TAG N	0		_				
	NG NO.		111124-0	1-114-	07		
	IAL IGEMENT DRAWII	NG		7	вмт	Co.,	Ltd.

No.: IN110-A0-120034

Dated: 16/07/2012 ECE Regulation No.110



Type : High-pressure ball Valve (SCBV360 Series)

Manufacturer : BMT CO., LTD

Test Report

AGREEMENT CONCERNING THE ADOPTION OF UNIFORM TECHNICAL PRESCRIPTIONS FOR WHEELED VEHICLES, EQUIPMENT AND PARTS WHICH CAN BE FITTED AND/OR BE USED ON WHEELED VEHICLES AND THE CONDITIONS FOR RECIPROCAL RECOGNITIONOF APPROVALS GRANTED ON THE BASIS OF THESE PRESCRIPTIONS

UNIFORM PROVISIONS CONCERNING THE APPROVAL OF: SPECIFIC COMPONENTS OF MOTOR VEHICLES USING COMPRESSED NATURAL GAS (CNG) IN THEIR PROPULSION SYSTEM

ECE-R 110

as last amended Revision 1 – Amendment 1 - Amendment 2

Including Supplement 9 to Regulation No. 110 – Date of entry into force: 19 August

2010

	Approval status			
	Number of approval			
	Previous Approval: Nil			
ECE	Current Approval No. E4-110R-000307			

No.: IN110-A0-120034



Dated: 16/07/2012 ECE Regulation No.110

Type : High-pressure ball Valve (SCBV360 Series)

Manufacturer : BMT CO., LTD

0.0	General		
0.1	Make	:	SUPERLOK T&S VALVES
0.2	Manufacturer's name and address	:	BMT CO., LTD 21-1, Bukjeong-dong, Yangsan-si, Gyeongsangnam-do, 626-110 S.Korea
0.3	Type and commercial Description	:	High Pressure Ball Valve (SCBV360 Series). (SCBV 3601, SCBV3602, SCBV 3603)
0.4	Working Pressure	:	260 bar Class 0
1.0	Test information		
1.1	Test Objects	:	Manual Valve
1.2	Test dates	:	May'2012 to June'2012
1.3	Equipment /facilities used	:	The test equipment and facilities used were in compliance with the requirements of the Standards

2.0 **Equipment used**

	Equipment	Make/Model	Calibration Validity
2.1	Salt Chamber	CM Enviro	Jan'13
2.2	Over Pressure Test	Praj	Dec'12
2.3	Hot Chamber	S A Electrical	Feb'13
2.4	Cold Chamber	Praj	Dec'12
2.5	Ammonia Chamber	Praj	Dec'12
2.6	Temperature cyclic test setup	ARAI	Dec'12

No.: IN110-A0-120034

Dated: 16/07/2012 ECE Regulation No.110



Type : High-pressure ball Valve (SCBV360 Series)

Manufacturer : BMT CO., LTD

High Pressure Ball Valve 360 Series

PART NO.	END CONNECTION	Α	В	L	I	Н	D	Q'TY	WORKING PRESSURE for ECE R110 TYPE	MAX WORKING PRESSURE
SCBV3601-S4	1/4" SUPERLOK	32	38	161.3	91.6	44.5	4.8	2 EA	260 bar	414 bar
SCBV3601-M8N	1/2" MALE NPT	32	38	162.5	94	44.5	10	2 EA	260 bar	414 bar
SCBV3601-F6N	3/8" FEMALE NPT	32	38	153.5	76	44.5	10	2 EA	260 bar	414 bar
SCBV3602-S10	5/8" SUPERLOK	40	47	220.3	109.6	55.4	12.7	2 EA	260 bar	414 bar
SCBV3602-M12N	3/4" MALE NPT	40	47	218	105	55.4	12.7	2 EA	260 bar	414 bar
SCBV3602-F8N	1/2" FEMALE NPT	40	47	208	85	55.4	12.7	2 EA	260 bar	414 bar
SCBV3603-S16	1" SUPERLOK	50	54	230.4	130	59	19	2 EA	260 bar	414 bar
SCBV3603-M16N	1" MALE NPT	50	54	229.3	127.6	59	19	2 EA	260 bar	414 bar
SCBV3603-F12N	3/4" FEMALE NPT	50	54	220	108	59	19	2 EA	260 bar	414 bar

Conclusion of matrix: BMT produces Manual valves as provided in the matrix. Based on the above information and analyzing, a WCC is obtained and valve SCBV3601-F6N (Low fitting and orifice size) and SCBV3603-S16 (High fitting and orifice size) are taken for testing, hence all other valves which fall within the matrix need not be tested.

List of Enclosures:

Enclosure 1: Information Documents and Drawings

Enclosure 2: Results of Test

No.: IN110-A0-120034

Dated: 16/07/2012 ECE Regulation No.110



Type : High-pressure ball Valve (SCBV360 Series)

Manufacturer : BMT CO., LTD

3.0 Statement of Conformity

The type described in this test report and the appendices attached are in compliance with the Test Specification mentioned above.

The Test Report comprises pages 1 to 6.

The Test Report shall be reproduced and published in full only and by the client only. It shall be reproduced partially with the written permission of the Test Laboratory only.

TEST LABORATORY

TÜV NORD Mobilität GmbH & Co. KG IFM - Institut für Fahrzeugtechnik und Mobilität, Adlerstr. 7, 45307 Essen

Designated Technical Service RDW No. 99050016

Pune, India. 16.07.2012

Yeshwant Ambure

Project Leader

IFM TUN NORD

Mobilitat

Roll of Technica is

No. 990500 is

M. S. Ogale Head Homologation

No.: IN110-A0-120034

Dated: 16/07/2012 ECE Regulation No.110



Type : High-pressure ball Valve (SCBV360 Series)

Manufacturer : BMT CO., LTD

List of modifications App	Appendix	1
---------------------------	----------	---

More details for application of : Date :

Correction of : -

Modification of :

Addition of : -

Deletion of : -

% BMT CO., LTD

21-1, Bukjeong-dong, Yangsan-si, Gyeongsangnam-do, 626-110 S.Korea Tel: 82-55-783-1000 Fax: 82-55-783-1110

http://www.superlok.com

PAGE 1 OF 6

This is for Type Approval of ECE Regulation 110 (CNG) for Specific Components of Vehicles

INFORMATION DOCUMENT No: BMT-CNG-120717-01

Essential Characteristics of the CNG Component

1.1 Trade Name or Mark: SUPERLOK T&S VALVES

1.2 Maker name and Address: BMT CO., LTD

21-1, Bukjeong-dong, Yangsan-si, Gyeongsangnam-do, 626-110 South Korea

1.3 Type/General commercial description:

SCBV360 SERIES/HIGH PRESSURE BALL VALVE

1.4 Working Pressure(s):

Valve Name	Working Pressure for ECE R110 TYPE
High-pressure Ball Valve	260 bar

1.5 Description and Drawings: See attached document

1.6 Material: 316 Stainless steel

1.7 Operating temperatures:

Valve Name	Temperature rating
High-pressure Ball Valve	-40℃ to 120℃

1.8 Remarks: Manual valve

Vehicle / Component Model : High-pressure ball Valve (SCBV360 Series)

Information Document No. : BMT-CNG-120717-01

Date : 01-12-2011

Description : CNG Component approval as per ECE R110

8 BMT CO., LTD

21-1, Bukjeong-dong, Yangsan-si, Gyeongsangnam-do, 626-110 S.Korea Tel: 82-55-783-1000 Fax: 82-55-783-1110

http://www.superlok.com

PAGE 2 OF 6

2. Features of High Pressure Ball Valves

SCBV360 High-pressure Ball Valve

- Compact design
- High flow rate with maximum orifice
- Variety of End Connections
- Anti blow-out stem design

3. Description

	High Pressure Ball valve
Working Pressure for ECE R110 TYPE	260 bar
Temperature rating	-40°C to 120°C
Body material	316 Stainless Steel
Port Connection	1/4" to 1" and 6mm to 25mm
Orifice	10.0mm to 19.0mm

4. Working Pressure and MAWP

Valve Name	Working Pressure for ECE R110 TYPE
High Pressure Ball valve	260 bar

5. Material Standard

Material Grade	Bar Stock	Forgings
01/(0):1 0:1	ASTM A276, A479	ASTM A182
316 Stainless Steel	ASME SA479	ASME SA182

Vehicle / Component Model : High-pressure ball Valve (SCBV360 Series)

Information Document No. : BMT-CNG-120717-01

Date : 01-12-2011

Description : CNG Component approval as per ECE R110

% BMT CO., LTD

21-1, Bukjeong-dong, Yangsan-si, Gyeongsangnam-do, 626-110 S.Korea Tel: 82-55-783-1000 Fax: 82-55-783-1110

http://www.superlok.com

PAGE 3 OF 6

6. Non-Metallic Materials

6.1 O-ring

Elastomer base	EPDM
Hardness Shore A Durometer	70 +/-5
Tensile Strength	7.5 MPa

6.2 Seat & Packing

Chemical Designation	Tensile Strength
Polyterafluoroethylene (PTFE)	20MPa
Poly ether ether ketone (PEEK)	80MPa

Vehicle / Component Model : High-pressure ball Valve (SCBV360 Series)

Information Document No. : BMT-CNG-120717-01

Date : 01-12-2011

Description : CNG Component approval as per ECE R110

% BMT CO., LTD

21-1, Bukjeong-dong, Yangsan-si, Gyeongsangnam-do, 626-110 S.Korea Tel: 82-55-783-1000 Fax: 82-55-783-1110

http://www.superlok.com

PAGE 4 OF 6

7. Manufacturer's Statement

The samples, which have been presented for evaluation, are made during mass production according to the presented documents.

We, as the producer of SUPERLOK T&S VALVE, carry on our own responsibility - the production process guarantees the parameter stability & unchanging and outlet inspection guarantee. SUPELOK T&S VALVE will accomplish permanently the requirements which are specified by our instruction.

8. Pictures of High Pressure Ball Valves



Picture 1. SCBV360 High Pressure Ball Valve

9. Drawings

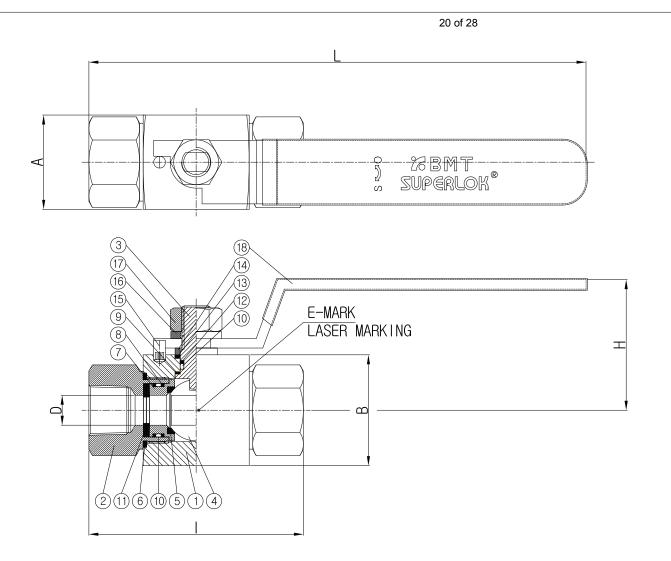
NO	TITLE	DWG No.
1	SCBV360 High Pressure Ball Valve	111124-01-114-01 (Rev.A)
2	Type Approval Mark	111124-01-114-07 (Rev.A)

Vehicle / Component Model : High-pressure ball Valve (SCBV360 Series)

Information Document No. : BMT-CNG-120717-01

Date : 01-12-2011

Description : CNG Component approval as per ECE R110



Unit	:	mm

										Offic - IIIII
PART NO.	END CONNECTION	А	В	L	ı	Н	D	Q'TY	WORKING PRESSURE for ECE R110 TYPE	
SCBV3601-S4	1/4" SUPERLOK	32	38	161.3	91.6	44.5	4.8	2 EA	260 bar	414 bar
SCBV3601-M8N	1/2" MALE NPT	32	38	162.5	94	44.5	10	2 EA	260 bar	414 bar
SCBV3601-F6N	3/8" FEMALE NPT	32	38	153.5	76	44.5	10	2 EA	260 bar	414 bar
SCBV3602-S10	5/8" SUPERLOK	40	47	220.3	109.6	55.4	12.7	2 EA	260 bar	414 bar
SCBV3602-M12N	3/4" MALE NPT	40	47	218	105	55.4	12.7	2 EA	260 bar	414 bar
SCBV3602-F8N	1/2" FEMALE NPT	40	47	208	85	55.4	12.7	2 EA	260 bar	414 bar
SCBV3603-S16	1" SUPERLOK	50	54	230.4	130	59	19	2 EA	260 bar	414 bar
SCBV3603-M16N	1" MALE NPT	50	54	229.3	127.6	59	19	2 EA	260 bar	414 bar
SCBV3603-F12N	3/4" FEMALE NPT	50	54	220	108	59	19	2 EA	260 bar	414 bar

Enclosure 01 to report No. IN110-A0-120034

Page 5 of 6

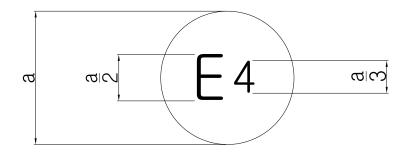
NO	DESCRIPTION	MATERIAL	Q'TY	REMARK
1	BODY	SS 316	1	
2	EMD CONNECTION	SS 316	2	
3	STEM	SS 316	1	
4	BALL	SS 316	1	
5	SEAT	PEEK	2	
6	CONNECTOR SEAL	PTFE	2	
7	SEAT RETAINER	SS 316	2	
8	BACKUP-RING	PTFE	4	
9	THRUST WASHER	PEEK	1	
10	O-RING	EPDM	3	
11	DISC SPRING	SS 304	4	
12	STEM BACKUP-RING	PTFE	1	
13	PACKING	PTFE	1	
14	PACKING GLAND	SS 316	1	
15	STOP PIN	SS 316	1	
16	PLAN WASHER	SS 304	1	
17	NUT	SS 304	1	
18	HANDLE	SS 304	1	

Α	24.NOV.11	Issue	d for Appr	oval	C.S.RA	S.M.LEE	J.H.LIM	
Rev.	Issue Data	D	escription	1	Originator	Checked	Approved	
PURCH	ASER							
CLIEN	Т							
OLILIN	!							
PROJE	PROJECT NAME			-				
PR0JE	CT NO.		-					
P0. N	PO. NO.							
MER	MODEL/TYPE		SCBV360 SERIES					
	VALVE NAME			HIGH PRESSURE BALL VALVE				
			I III GIT THE	.000112	DATE VALVE			
TAG N	TAG NO.			-				
DRAWI	DRAWING NO.			111124-01-114-01				
GENER	AL						_	
1 40044	OCHCHE DOWN	10		7	DAMT	0-	TAJ	

GENERAL
ARRANGEMENT DRAWING
for VALVE

BMT Co., Ltd.

NO.	DESCRIPTION	MATERIAL	Q'TY	REMARK



Approval mark Drawing

110 R-XXXXXX

 $a \ge 8mm$

Α	24.NOV.11	Issue	d for Appr	oval	C.S.RA	S.M.LEE	J.H.LIM
Rev.	Issue Data	D ₁	escription		Originator	Checked	Approved
PURCH	ASER						
CLIEN	Т						
OLILIV	1						
PR0JE	CT NAME		-				
PR0JE	CT NO.		-				
PO. N	0.		-				
MER	MODEL/TYPE		_				
VALVE			_				
TAG NO.			-				
DRAWING NO.			111124-0	1-114-(07		
	IAL IGEMENT DRAWII	NG		7	вмт	Co.,	Ltd.

Manufacturer: BMT CO., LTD Test Report No

IN110-A0-120034 Technical Report

Component type: High Pressure Ball Valve

SCBV360 Series.

Enclosure 2 Page 1 of 7



RECORD OF TEST ON

CNG Manual valve as regards to Test and performance requirements, as per standard ECE R 110

0.1	Observer:	Place : ARAI, Pune and Praj Lab.
	Mr. M.S. Ogale	·
	Mr. Yeshwant Ambure	
0.2	Operator :-	Test date:- May'12-June'12
	Mr. Dekate, ARAI	
	Ashok Bhagat, Praj Lab	
0.3	Customer	BMT CO., LTD
		21-1, Bukjeong-dong, Yangsan-si,
		Gyeongsangnam-do,
		626-110 S.Korea
1.0	Component under test	High Pressure Ball Valve
		SCBV3601-F6N and SCBV3603-S16
2.0	Manufacturer's Specification	
2.1	Trademark or Trade name	SUPERLOK T&S VALVES
2.2	Model name and number	High Pressure Ball Valve (SCBV360 Series)
		(SCBV3601, SCBV3602, SCBV3603)
2.3	Manufacturers Specification	As attached at Enclosure 1
3.0	Results of Tests	
	General Requirements of standard	Observations
3.1	The manual valve device in Class 0 shall be	Meets the Requirement
	designed to withstand a pressure of 1.5 times	Satisfactory
	the working pressure.	
3.2	The manual valve device in Class 0 shall be	Meets the Requirement
	designed to operate at a temperature from -40°	Satisfactory
	C to 85° C.	
3.3	Manual valve device requirements	
3.3.1	One specimen shall be submitted to a fatigue	Meets the Requirement
	test at a pressure cycling rate not to exceed 4	Satisfactory
	cycles per minute as follows:	
	(i) Held at 20 °C while pressured for 2,000	
	cycles between 2 MPa and 26 MPa.	

Manufacturer: BMT CO., LTD Test Report No IN110-A0-120034

Component type: High Pressure Ball Valve Technical Report

SCBV360 Series.

Enclosure 2 Page 2 of 7



4.0	Specific	Specific test requirements						
4.1	Overpre	essure Test:						
		•	onent shall withstand ence of rupture or					
	permane	ent distortion a hyd	raulic pressure of 1.5	Water used as test medium.				
	minimal	3 minutes at room	ssure (MPa) during temperature with the part plugged. Water					
		• .		Meets the Requirement				
	used as	a test medium.		Satisfactory				
	Class	Working pressure	Test pressure					
	Class 0	3000 <p<26000< th=""><th>1.5times working</th><th></th></p<26000<>	1.5times working					
			pressure					
	1. V	Vorking pressure: 2	260 bar					
	2. T	est Pressure: 390	bar					

4.2 **EXTERNAL LEAKAGE TEST**

A component shall be free from leakage through stem or body seals or other joints, and shall not show evidence of porosity in casting when tested as described in the tests below.

The test shall be performed at the following conditions:

- (a) at room temperature at pressure of 390 bar.
- (b) at the minimum operating temperature: -40°C at pressure of 390 bar
- (c) at the maximum operating temperature: +120°C at pressure of 390 bar

Equipment under test will be connected to a source of aerostatic pressure. An automatic valve and a pressure gauge having a pressure range of not less than 1.5 times nor more than 2 times the test pressure is to be installed in the pressure supply piping. The sample is subjected to the gas pressure equal to working pressure. The sample should be submerged in water to detect leakage or any other equivalent test method Test carried out under following conditions

The external leakage must be lower than the requirements stated in the annexes or if no requirements are mentioned the external leakage shall be lower than 15 cm3 /hour.

4.2.1 Room temperature test

Requirements: A CNG containing component shall not leak more No Leakage Observed. than 15 cm3/hour with the outlet plugged when submitted to a gas pressure, at room temperature

Observation:

Meets the Requirement Satisfactory

BMT CO., LTD Manufacturer:

Test Report No IN110-A0-120034

Component type: High Pressure Ball Valve

Technical Report Enclosure 2 SCBV360 Series.

Page 3 of 7



4.2.2	Maximum operating temperature test					
	Requirements:	Observations:				
	A CNG containing component shall not leak more	No Leakage Observed.				
	than 15 cm3/hour with the outlet plugged when					
	submitted to a gas pressure at the maximum	Meets the Requirement				
	operating temp of 120°C, after conditioning the	Satisfactory				
	component for 8 hours at 120°C					
4.2.3	Minimum operating temperature test					
	Requirements:	Observations:				
	A CNG containing component shall not leak more	No Leakage Observed.				
	than 15 cm3/hour with the outlet plugged when					
	submitted to a gas pressure, at the minimum	Meets the Requirement				
	operating temp of -40°C, after conditioning the	Satisfactory				
	component for 8 hours at -40°C					

4.3	Internal Leakage test					
	The seat of the valves, when in the closed position pressure between 0 to 1.5 times the working pressure. The internal leakage tests are conducted with the source of aerostatic pressure, the valve in the clautomatic valve and a pressure gauge having a pressure than 2 times the test pressure is to be installed gauge is to be installed between the automatic valvapplied test pressure, observations for leakage are	ire (kPa). e inlet of the sample valve connected to a osed position, and with the outlet open. An ressure range of not less than 1.5 times nor d in the pressure supply piping. The pressure e and the sample under test. While under the				
	in water unless otherwise indicated.					
	Test condition: Observation:					
	Test Pressure: 390 bar No Leakage observed.					
	Meets the Requirement					
		Satisfactory				

4.4	Fatigue Test:	
	Requirements:	Observations:
	Component shall be submitted to a fatigue test at	Meets the Requirement
	a pressure cycling rate not to exceed 4 cycles per minute as follows:	Satisfactory
	(i) Held at 20 °C while pressured for 2,000 cycles between 2 MPa and 26 MPa.	

Manufacturer: BMT CO., LTD

Test Report No IN110-A0-120034

Component type: High Pressure Ball Valve

SCBV360 Series.

Technical Report Enclosure 2 Page 4 of 7



4.5 CNG Compatibility Test

A synthetic part in contact with CNG shall not show excessive volume change or loss of weight. Resistance to n-pentane according to ISO 1817 with the following conditions:

(a) medium: n-pentane

(b) temperature: 23 °C (tolerance acc. to ISO 1817)

(c) immersion period: 72 hours

Requirements:

maximum change in volume 20 percent After storage in air with a temperature of 40 °C for a period of 48 hours the mass compared to the original value may not decrease more than 5 percent.

Observations:

1	0200	i vations.					
	Sample		Change in Volume		Change i		
	Sr.	Identification	in %	Mass in %		%	Remark
	No.	Mark	Specified Value	Observed	Specified	Observed	
				Value	Value	Value	
	1	PTFE	20 Max.	0.06	- 5 % Max	-0.2	OK
	2	PEEK	20 Max	0.07	- 5 % Max	-0.01	OK
	3	'O' ring	20 Max	2.5	- 5 % Max	- 3.48	OK

Meets the requirements

Satisfactory

4.6 CORROSION RESISTANCE TEST

A metal CNG containing component shall comply with the leakage tests, after submitting it to 144 hours salt spray test with all connections closed. Solution: 5% NaCl in 95% distilled water by weight. External leakage test carried out at room temp/ at 120°C / at -40°C and internal leakage test carried out at room temperature

Observation: No corrosion observed & No leakage observed.

Meets the Requirement

Satisfactory

External Leakage Test after corrosion test:

Test Conditions:	Room Temp	Low Temp	High Temp
			· · · g · · · · · · ·
	222 2 1 222 1	100 0 10001	10000 10001
	30° C at 390 bar	-40° C at 390 bar	+120°C at 390 bar
Observations:	No Leakage Observed	No Leakage Observed	No Leakage Observed
Obcorvations.	ito zoakago obcoi roa	110 Lounago Obcol Tou	ito zounago obcortou
	Manta tha Danidana		
	Meets the Requirement		
	Meets the Requirement Satisfactory	<u> </u>	

Manufacturer: BMT CO., LTD

Test Report No IN110-A0-120034

Component type:

High Pressure Ball Valve

SCBV360 Series.

Technical Report Enclosure 2 Page 5 of 7



Internal Leakage Test after Corrosion:	
Internal Leak test at room temperature as per	Observations: No leakage observed.
Annex 5C	Meets the requirements
	Satisfactory.

4.7	Resistance to dry heat							
	Requirements:							
	1. The test has to be done in compliance with ISO 188. The test piece has to be exposed to air							
				naximum operating				
						5 per cent. The allow	able/	
		_	•	hall not exceed th	e following valu	ues:		
			ease 10 per cen					
			rease 30 per cer	<u>nt</u>				
		ervations:			_		r	
	Sr.	Sample	Change in Te	nsile strength in	Change in ele	ongation %	Remark	
	No.			%				
			Specified Value	Observed Value	Specified Value	Observed Value		
	1	PTFE	+25 Max	9.20	+10	-0.64	OK	
	2	PEEK		2.61	-30	- 27.3	OK	
	3	O-Ring		12.37		-17.50	OK	
	EPDM							
		s the requ	irements					
	Satis	factory						

4.8	Temperature cyclic test							
	A non metallic part containing CNG shall comply with the leakage tests mentioned in Annexes 5B and 5C after having been submitted to 96 hours temperature cycle from the minimum							
	operating temperature up to the maximum operating temperature with a cycle time of 120 minutes, under maximum working pressure							
4.8.1								
	Test Condition	Room Temp	Low	/ Temp	High Temp			
	30°C at 390 bar -40° (°C at 390 bar	+120°C at 390 bar				
	Observations .	No Leakage Observed	No	Leakage Observed	No Leakage Observed			
	•	Meets the Requirement						
		Satisfactory						
4.8.2	Internal Leakage Test after temperature cyclic test:							
	Internal Leak test at room temperature as per Observations: No leakage observed.							
	Annex 5C			Meets the requirements				
				Satisfactory.				

Manufacturer: BMT CO., LTD

High Pressure Ball Valve

Component type: SCBV360 Series. **Technical Report** Enclosure 2 Page 6 of 7

Test Report No IN110-A0-120034



4.9 Vibration Resistance: Requirements: Observations: All components with moving parts shall No Leakage observed. remain undamaged, continue to operate, and comply with the component's leakage tests Meets the requirements. after 6 hours of vibration in accordance with the following test method. Satisfactory. Test method The component shall be secured in an apparatus and vibrated for 2 hours at 17 Hz with an amplitude of 1.5 mm (0,06 in.) in each of three orientation axes. On completion of 6 hours of vibration the component shall comply with Annex 5C. 4.9.1 **External Leakage Test:** Room Temp Low Temp High Temp Test Condition 30°C at 390 bar -40° C at 390 bar +120°C at 390 bar Observations No Leakage Observed No Leakage Observed No Leakage Observed Meets the Requirement Satisfactory 4.9.2 **Internal Leakage Test:** Observations: No leakage observed. Internal Leak test at room temperature as per Annex 5C Meets the requirements Satisfactory.

4.10	OZONE TEST					
	Medium : Ozone	Duration: 72 Hours		Ref Standard: ISO 1431-1		
	Test Temp: 40°C					
	Requirement of Standard					
	The test piece, which has to be	cent	Observation:			
	elongation, shall be exposed to	zone	No cracks observed at			
	concentration of 50 parts per hundre	3.	10X Magnification.			
	No cracking of the test piece is allow	red.		Satisfactory.		

Manufacturer: BMT CO., LTD Test Report No IN110-A0-120034

Component type: High Pressure Ball Valve

SCBV360 Series.

Technical Report

Enclosure 2 Page 7 of 7



4.11 The operating temperatures of the Manual Valve shall be classified as per the table given below

ANNEX 50 - OPERATING TEMPERATURES

	Engine compartment	Assembled on the engine	On board
Moderate	- 20 ° C [÷] 105 ° C	- 20 ° C [÷] 120 ° C	- 20 ° C ÷ 85 ° C
Cold	- 40 ° C [÷] 105 ° C	- 40 ° C [÷] 120 ° C	- 40 ° C ÷ 85 ° C

Req	ııır	am	Ar	١.
L/CA	uII	CIII		IL.
			_	
-				

The Manual Valve should meet operating The High Pressure Manual Valve temperature require as given in the table annex 50

Observation:

Type: SCBV3601-F6N and SCBV3603-S16 has the temperature range of -40°C to +120°C.

The manual valve meets the test requirements when subjected to all relevant tests with this temperature.

TUV NORD

Conclusion: High Pressure Ball valve SCBV360 Series described in the information 5.0 document as above meets the requirement of Regulation ECE R110.

Yeshwant Ambure

Project Leader

M. S. Ogale

Head Homologation